

DS-3T1306P-SI/HS Smart Managed 4-Port 10/100 Mbps PoE Switch



Smart managed switches are developed by Hikvision, featuring easy management and maintenance. You can easily deploy, monitor, and expand your surveillance system anytime and anywhere with our software platforms. You can view the network topology, monitor the health of the network, and receive device alarms in real time, which greatly reduces the cost of network operation and maintenance.

- Visualized topology management.
- Network health monitor.
- Layer 2 features: PoE watchdog, STP/RSTP, VLAN, SNMP, QoS, ERPS, etc.
- IP40 rating with intrusion and moisture protection.
- -30 °C to 65 °C wide temperature range in harsh environment.



Specification

General				
Shell	Metal material			
Net Weight	0.4 kg (0.8 lb)			
Gross Weight	1.0 kg (2.2 lb)			
Dimensions (W × H × D)	158.00 mm × 101.20 mm × 31.60 mm (6.20" × 3.90" × 1.20")			
Operating Temperature	-30 °C to 65 °C (-22 °F to 149 °F)			
Storage Temperature	-40 °C to 85 °C (-40 °F to 185 °F)			
Operating Humidity	5% to 95% (no condensation)			
Relative Humidity	5% to 95% (no condensation)			
Dowor Supply	Power adapter: 48 V DC (working temperature: 0 °C to 45 °C);			
Power Supply	Grounding terminal: 48-57 V DC (working temperature: -30 °C to 65 °C)			
Installation Mode	Desk-Mounted, Rail			
Max. Power Consumption	65 W			
Power Consumption in Idle	5 W			
Surge Protection	6 kV			
Network Parameters				
Ports	4 × 10/100 Mbps PoE port,1 × Gigabit RJ45 port,1 × Gigabit fiber optical port			
MAC Address Table	2 K			
Switching Capacity	14 Gbps			
Packet Forwarding Rate	10.42 Mpps			
Internal Cache	1 Mbits			
PoE Power Supply				
PoE Standard	IEEE 802.3af,IEEE 802.3at			
PoE Power Pin	8-pin power: 1/2(-), 3/6(+), 4/5(+), 7/8(-)			
PoE Port	PoE: Ports 1 to 4			
Max. Port Power	30 W			
PoE Power Budget	60 W			
Software Function				
Long Range	Ports 1 to 4: up to 300 m.			
Long Range	Long range performance may vary depend on camera model or cable condition.			
	Ports 1 to 4: port isolation mode to improve network security.			
Port Isolation	Ports in an isolation group cannot communicate with each other, but they can			
	communicate with ports outside the isolation group.			
PoE Watchdog	Ports 1 to 4: auto detect and restart the cameras that do not respond.			
	QoS is used to allocate bandwidth to different services so as to provide end-to-end			
QoS	service quality assurance.			
400	Support port-based priority configuration.			
	Support SP, WRR priority schedule mode.			
	VLAN is used for network scale planning and network health improvement.			
	Support 802.1Q.			
VLAN	Configurable VLAN ID from 1-4094.			
	Support Trunk, Access port mode.			
	Support Max. 4094 VLAN.			

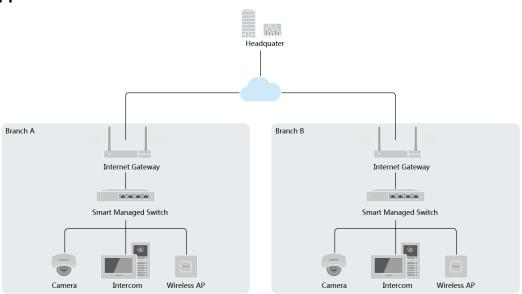


	Support one-click activation and remote management via Hik-Partner Pro. Functions		
	support offercies activation and remote management via mis-rattile F10. Functions		
	1. Display the port rate.		
HPP	2. Display the port bandwidth utilization rate.		
	3. Display topology information.		
	4. Display the alarm status.		
	5. Restart ports and devices.		
	6. Remotely upgrade the device.		
	Loop prevention is used to prevent the switching network from forming loops, which		
Loop Prevention	will seriously affect network communication. Disabled by default. Support 802.1D		
	STP/RSTP/ERPS		
Custom Maintanana	Support remote upgrade, default parameter restoration, logs viewing, basic network		
System Maintenance	parameter configuration, import and export configuration, and time synchronization.		
Approval			
EMC	CE-EMC (EN 55032: 2015+A11: 2020, EN IEC 61000-3-2: 2019, EN 61000-3-3: 2013+A1:		
EMC	2019, EN 50130-4: 2011+A1: 2014, EN 55035: 2017+A11: 2020)		
Safety	CB (AMD1:2009, AMD2:2013, IEC 62368-1: 2014 (Second Edition), CE-LVD (EN		
Salety	62368-1: 2014+A11: 2017)		
	CE-RoHS (201165EU);		
Chemistry	WEEE (201219EU);		
	Reach (Regulation (EC) No.19072006)		

Available Model

DS-3T1306P-SI/HS

Typical Application

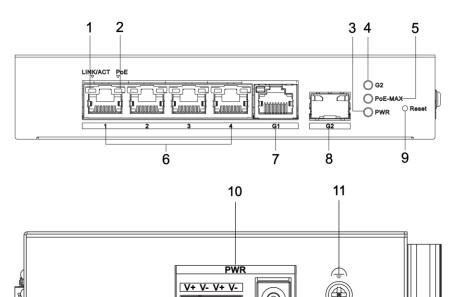




Physical Interface

Front Panel

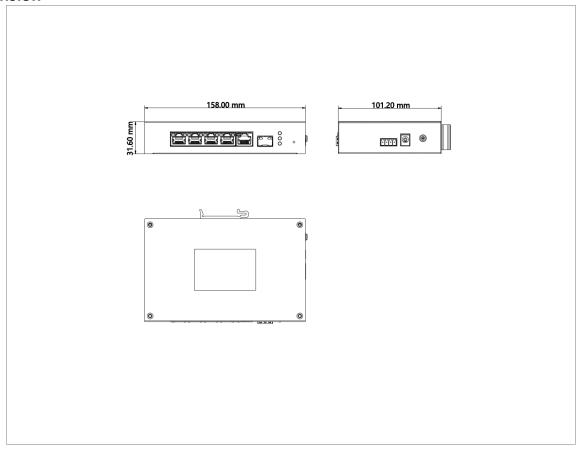
Rear Panel



No.	Indicator/Port	Description		
	LINK/ACT Indicator	Solid on: The port is connected.		
1		Flashing: The port is transmitting data.		
		Unlit: The port is disconnected or connection is abnormal.		
2	PoE Indicator	Solid on: The switch supplies power to a powered device (PD) normally.		
		 Unlit: The switch is disconnected from a PD or power supply is abnormal. 		
3	PWR Indicator	Solid on: The switch is powered on normally.		
		 Unlit: No power supply is connected or power supply is abnormal. 		
4	G2 Port Indicator	Solid on: The gigabit SFP fiber optical port is connected.		
		Flashing: The gigabit SFP fiber optical port is transmitting data.		
		Unlit: The gigabit SFP fiber optical port is disconnected or connection is abnormal.		
5	PoE-MAX Indicator	Solid on/Flashing: The output power of the switch is about to reach the upper limit. The		
		power supply may be abnormal if more devices are connected.		
		 Unlit: The switch supplies power to a PD normally. 		
6	100 Mbps PoE RJ45	Used for connection to a PD via a network cable.		
O	Port	osed for conflection to a FD via a fletwork cable.		
7	Gigabit RJ45 Port	Used for connection to another device via a network cable.		
0	Gigabit SFP Fiber	Used for connection to another device via an optical fiber when plugged into with an optical		
8	Optical Port	module.		
9	Reset Button	Used for restoring all the configurations of the switch to the default settings.		
10	Power Supply	Use the attached power cord to connect the switch to a socket.		
11	Grounding Terminal	Used for connecting to the grounding cable to protect the switch from lightning.		



Dimension





Accessory

Optional

HK-SFP-1.25G-20-1550 SFP Module	HK-SFP-1.25G-20-1310 SFP Module	HK-SFP-1.25G-1310-DF- MM SFP Module	HK-SFP-1.25G-20-1310- DF SFP Module	DRL-48V75W1AZ Industrial Power Supply Unit
		MACHINE TO THE PARTY OF T	E CE	200 - 100 -
DRL-48V240W1EN Industrial Power Supply				
Unit				

Headquarters No.555 Qianmo Road, Binjiang District, Hangzhou 310051, China T +86-571-8807-5998 www.hikvision.com

Follow us on social media to get the latest product and solution information.





HikvisionHQ



HikvisionHQ





